
YLiving Faith Kids



God's Gift of Forgiveness

Teaching Plan

Teaching Tips

Ahead of introducing *God's Gift of Forgiveness* to the children, take time to familiarize yourself with the contents. Review this handout and how it correlates to the children's resource.

The resource is designed for children to interact with. Have the children follow along as you read aloud, and engage them in hands-on interaction with the resource, as suggested in the teaching steps below.

Background

We know that God has created us out of love and makes us part of his loving family in our Baptism. But when we make unloving choices—when we sin—we become alienated from God and his family. God continues to call us back, through his Son Jesus, in the Sacrament of Reconciliation, where we experience God's forgiveness, grace, and love. This is why we say that Reconciliation is a sacrament of God's love.

This booklet explains some of the concepts and symbols related to the Sacrament of Reconciliation, to help children prepare for and review the sacrament. Take note of the key words and concepts on each set of pages and how they connect to the sacrament: love, family, mercy, forgiveness, gifts, celebration, and peace.

Opening Prayer

Begin your lessons with prayer. Use the following or modify it each time you pray it with the group.

Jesus, we love you! We love our family. When we make choices that hurt the people we love, remind us that you always love us. Show us how to come to you in the Sacrament of Reconciliation to receive your forgiveness and healing. Amen.

Teaching Steps

Page(s)		۲۱ :: ۲۰: الماد ال
COVER	Direct the children to look at the cover of their booklets. Read the main title aloud. Ask, Can you remember a time when someone forgave you for something you did? How did it make you feel? Loved? Accepted?	YLiving Faith Kide GOGS GIA OF FORGIVENESS
	Discuss the art. Ask, How do you think the child is feeling in this picture? Is the child talking or listening? Explain that in the Sacrament of Reconciliation, Jesus wants us to talk and share about ourselves. We'll learn about what to say and how to get ready in this booklet.	
		All About Reconciliation

2 **Read aloud the header on page 2.** Announce the date, if you know it, for the children's First Reconciliation. Share positive memories of your own experience receiving the sacrament. **Read aloud the first paragraph on page 2.** Reiterate the last line by asking, What does it all begin with? Love Read the next paragraph and instructions for the drawing. Once the children have finished, invite them to share and talk about their drawings. **Read the "Big Question" text.** Have the children underline the other names for the sacrament. 3 **Read the text on the top of page 3.** Then read the story aloud to the children. You might invite them to close their eyes and imagine what is happening as you read. Then have the children turn to the sticker sheet and add the appropriate stickers to show what happened in the story.

4-5

- **Read aloud the header on page 4.** Then read the paragraph beneath it. You might wish to read the paragraph a second time for emphasis.
- Help the children complete the comic. Invite them to spend a few minutes thinking about a memory. Explain that the boxes provide room to share more than one picture. In the first box, they might draw how they got ready for this event, or what happened before it. The middle boxes might show the event or memory itself. The last boxes might show what happened afterwards. Or they might use the boxes to share about several different memories.


welcome to the family!	TOTAL
To understand reconciliation, there is easi more to be loss about four, dud the best piction to laise and loss are in our finites. Frently lives to specific the property of the piction of the stand from the control of the standard of the	JOHN Jon Septimory people in a sine capacity of the capacity o
	beloved Son. I am well pleased with him." — BASED ON MATTHEW 3:13-13
No see also got of Gorly Seroly, Gold have No family, and week to large us clear on mother develope age our whome as the No work to this care for six.	All his fourgine, Jeans dones and fair the Sect Of Sec. Jean. Jean Section at the Sect Of Sec. Jean. Jean. Section 1 and Section 1 and Jean. Jean. Jean. Section 1 and Jean. J


- Read the paragraph beneath the comic. Ask, Who is part of God's family?
 Affirm and accept all answers. Then read the Gospel story at the top of page 5. Ask, Whose voice came from above? God's
- Read the paragraph beneath the story. Invite the children to think about what it means to be part of God's family and share their responses. To stimulate discussion, explain about people you know who are in heaven (family, friends, canonized saints, etc.) or other Catholics you might know around the world. Ask the children if they know of anyone else in Heaven.
- Read the "Big Question" text. Ask, Have you ever been to a baptism? Invite the children to share what they know about what happens at baptisms and share your own experiences as well.
- Help the children find and place the sticker in the Gospel story illustration.

6-15 For each pair (6-7, 8-9, etc.), follow the steps below.

- Introduce each page pair by reading the header at the top. Ask thought questions to emphasize these key concepts. For example, ask, What does it mean to forgive? (page 6); How do you feel when you are invited somewhere? (page 8); What do you suppose God's gifts are? (page 10).
- Have the children circle words in boldface type.
 Many of these words will relate to activities on these pages.
- Read aloud each paragraph. When finished with each page spread, ask questions that refer back to the headline. For example, after completing page 7 you might ask, How did forgiveness happen in this family?
- Pause occasionally to ask review and clarifying questions such as:

Page 7: Why did the dad want to celebrate and rejoice? His son was lost and had been found.





6-15

Page 8: What is sin? Choosing to turn away from God and his family

Page 10: What is free will? The ability to make our own choices

Page 12: Who did Jesus promise to send? The Holy Spirit

Page 13: Who are we speaking to when we talk to the priest in the Sacrament of Reconciliation? God

Page 14: How will you celebrate after you receive the Sacrament of Reconciliation?

- Offer guidance. If needed, help the children find and place the stickers and complete the activities on pages 7, 9, and 15. Note that the examination of conscience on page 11 is an individual, personal activity and children should not be expected to share their answers. Give them time to think about these questions silently, and encourage them to do this type of examination often, especially before receiving the sacrament.
- Use the "Big Question" text to discover other questions children may have about the sacrament. For example, after reading the question on page 11, you might ask if the children have any questions about what to say if they don't have any sins to confess. Answer: Simply tell the priest you can't think of anything. The priest may ask questions to help you.
- Help the children practice for the sacrament by role playing. You might have children take turns playing the priest while you play a person receiving the sacrament.







Closing Prayer

Lead the children in prayer.

God, our Loving Father, you never stop loving us. Thank you for helping us stay close to you through your Son Jesus and your gift of Reconciliation. Amen.



YLiving Faith Kids

God's Gift of Forgiveness was written by Connie Clark and corresponding Teaching Pages developed by Connie Clark, David Dziena, David Mead, and Lindsay Taylor. Illustrations by Jim Burrows. Images by Shutterstock. Design by Jamie Wyatt. © 2021 Creative Communications for the Parish, a Division of Bayard, Inc., 1564 Fencorp Drive, Fenton, MO 63026, 800-325-9414. www.creativecommunications.com. All rights reserved. Printed in the USA.